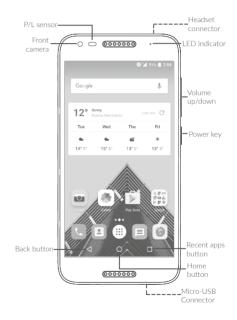
Your Mobile

Keys and connectors



Alcelel A3

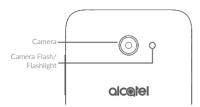
QUICK START GUIDE



PLEASE CONSIDER THE ENVIRONMENT BEFORE PRINTING

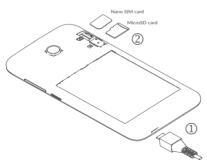
English - CJB1HED03AAA

BC



Getting started

- Charge the battery.
- Insert or remove your Nano SIM card or microSD card.



Home screen

You can bring all the items (applications, shortcuts, folders, and widgets) you love or use most frequently to your Home screen for quick access.

Touching the **Home** key always takes you back to the main Home screen.



Phone call

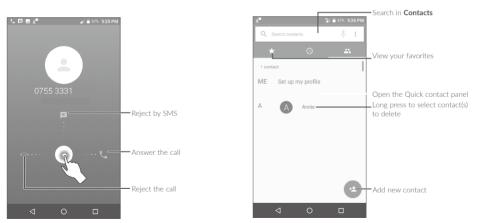
Making a call

Answering a call

When you receive a call, slide \fbox left, right, or up to:

Contacts

You can view and create contacts on your phone and synchronize these with your Gmail contacts or other applications on the web or on your phone.



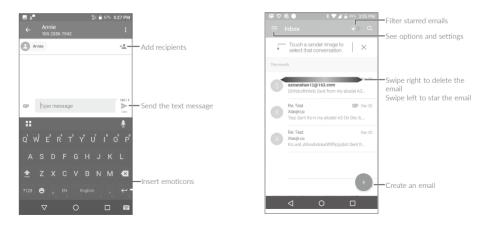
Messaging

You can create, edit, and receive SMS and MMS.

An SMS will be converted to MMS automatically when media files (image, video, audio, slides, etc.) are attached or subject or email addresses are added.

Email

The first time you set up your phone, you can select to use an existing Email account or to create a new one.



Help

To get help:

• View user manual and FAQ Visit www.alcatelonetouch.com

Update your phone's software

Open the **Updates** application to check software updates.

 Back up your personal data
Go to Settings > Backup & reset > Back up my data and turn it on.

Reset your phone

Go to Settings > Backup & reset > Factory data reset, and then touch RESET PHONE.

To get more info, you can access the **Boost & Care** application.